Marvin Moss Elementary School

2023-2024 SCHOOL PERFORMANCE PLAN



Student Success Goal

By June 2024, Marvin Moss' overall proficiency will increase in the area of English Language Arts, for all third through fifth grade students from 41% to 56%. By June 2024, Marvin Moss students will increase in the area of Math, for all third through fifth grade students from 39% to 50%.

To support students to achieve this goal, we will:

- 1. Assessing Comprehension and Communication in English State-to-State (ACCESS) Data for English Learners (EL).
- 2. i-Ready Diagnostic Assessments.
- 3. i-Ready Student Data- Educational Pathway.

Student, Staff, and Family Partnerships Goal

By June 2024, Marvin Moss' chronic absenteeism rate will be reduced for our overall student population by 8.2% from 18.2% to 10% as determined schoolwide attendance data. By June 2024, Marvin Moss' Student Climate Survey will increase in the areas of Responsible Decision Making to 65%, Managing of Emotions to 49%, and Management of Goals 65%.

To support students and families to achieve this goal, we will:

- 1. Quarterly attendance data Business Intelligence Gateway (BIG) and Infinite Campus
- 2. Climate Survey Data from students
- 3. BIG Attendance Reports

Resources for Parents and Families

Quick Tips for Parents and Families

Get involved! Contact Monica Bowlin for information about volunteering with our school.

Stay connected! Let the front office know if your phone number, email, or home address has changed.

Know your child's teachers! We are here to support your child's learning journey.

Resource Links

Infinite Campus Parent Portal

See your child's grades, assignments, attendance information and important updates

www.washoeschools.net/ICparent

Family Resource Centers

Basic needs assistance, resource referrals, and help with accessing services like SNAP

www.washoeschools.net/FRC

Care Solace

Free and confidential help to access mental health care providers in your community

www.washoeschools.net/Care

Moss Elementary

2022-2023



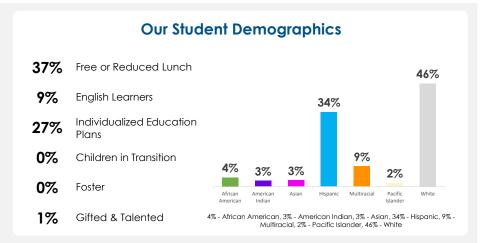
OUR WCSD PROMISE

We will know every student by NAME, STRENGTH AND NEED so they graduate prepared for the future they choose and we will deliver on this promise in partnership with our FAMILIES and COMMUNITY.



Total Enrollment

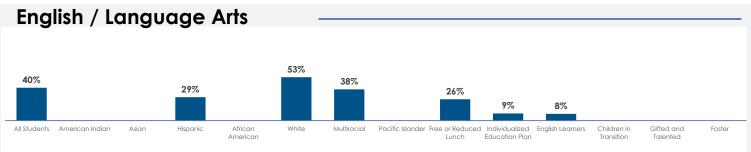
319



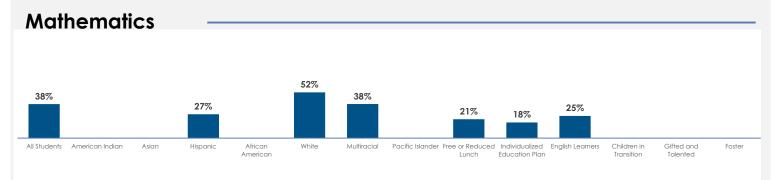


Smarter Balanced Assessment Percent Achieving 'At or Above' Standard





English / Language Arts: Percentage achieving "At or Above" standard (2022-2023): 40% - All Students, * - American Indian, * - Asian, 29% - Hispanic, * - African American, 53% - White, 38% - Multiracial, * - Pacific Islander, 26% - Free or Reduced Lunch, 9% - Individualized Education Plan, 8% - English Learners, * - Children in Transition, * - Gifted and Talented, * - Foster



Mathematics: Percentage achieving "At or Above" standard (2022-2023): 38% - All Students, * - American Indian, * - Asian, 27% - Hispanic, * - African American, 52% - White, 38% - Multiracial, * - Pacific Islander, 21% - Free or Reduced Lunch, 18% - Individualized Education Plan, 25% - English Learners, * - Children in Transition, * - Gifted and Talented, * - Foster



13%

Percentage of students achieving 'At or Above' Standard



20%

Percentage of students missing 10% or more of school days

Scan to see more data!



^{*} Data are intentionally left blank when the student population that makes up the data point are less than 10 (N < 10).